Combi Round Standard Worktop Basin 1054 LH



SIZE(mm): W 1054 x D 465 X H 160

CODE: MLCORD10LHBA

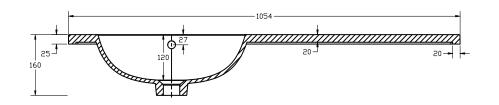
TAP HOLE(S): Pre-drilled underneath for an

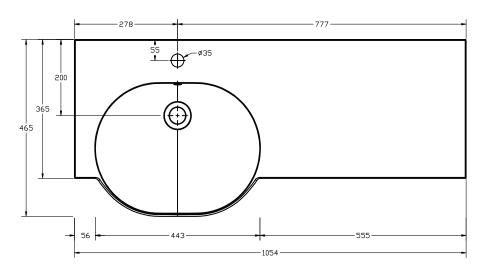
offset or middle tap hole.

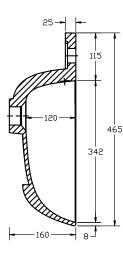
MATERIAL: Resin

ORIENTATION: Left Hand









Please Note:

1054mm Combi Round Worktop Basin is to be used exclusively with 500mm Fitted Furniture Basin Units, leaving adequate space for 500mm of Furniture (Storage or WC) and two end panels.

The information contained on this page was correct at date of issue. Fitting dimensions are provided as a guide only. Some variation may occur due to manufacturing tolerances. We pursue a policy of continuing improvement in design and performance of our products and so reserve the right to change specifications without prior notice.