
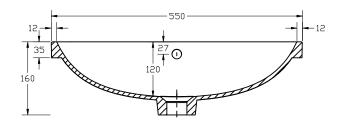
Patton Standard Semi Recessed 550 Basin

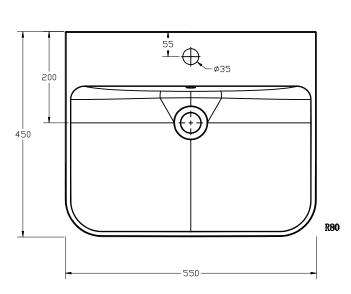


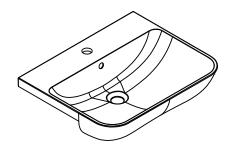
SIZE(mm): W 550 x D 450 X H 160

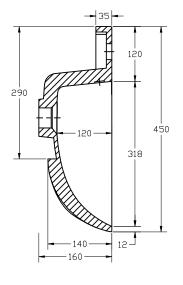
CODE: MLPA55SRBA
TAP HOLE(S): One
MATERIAL: Resin
TYPE: Standard











The information contained on this page was correct at date of issue. Fitting dimensions are provided as a guide only. Some variation may occur due to manufacturing tolerances. We pursue a policy of continuing improvement in design and performance of our products and so reserve the right to change specifications without prior notice.